# AR 550

OPERATING WEIGHT 8,250 - 8,710 kg

**ENGINE OUTPUT** 85 kW (114 HP)

SHOVEL CAPACITY





# FIRST IMPRESSIONS COUNT!

weycor wheel loaders are more than the sum of their parts. They reflect true passion, a fascination with technology and 'Made in Germany' quality. It's thanks to the innovative spirit of our people, their dedication to detail and their passion for powerful engine technology that this new generation of wheel loaders has been developed.

8,250\* KG OPERATING WEIGHT

85 KW (114 HP) ENGINE OUTPUT

1.4 M³ SHOVEL CAPACITY

#### Operating data

Shovel capacity	1.4 m <sup>3</sup>
Track width	1,760 mm
Turning radius (outer shovel edge)	5,005 mm
Tear out force	7,200 daN
Torque	6,046 daN
Tipping load, straight	6,490 kg
Tipping load, articulated	5,739 kg
Lifting capacity at ground level	8,200 daN
Operating weight	8,250 kg

#### **Specifications**

Differing data for use of pallet forks (500 mm distance to center of gravity)*	
Static tipping load, straight and articulated	4,765 kg
Lifting capacity	6,800 daN
Payload 80% even surface**	3,812 kg
Payload 60% uneven surface***	2,859 kg
Sound level	
Average sound power level L <sub>W</sub> A <sup>(1)</sup>	99.6 dB(A)
Guaranteed sound power level L <sub>W</sub> A <sup>(2)</sup>	101.0 dB(A)
Sound pressure level L <sub>p</sub> A <sup>(3)</sup>	78.0 dB(A)
Vibration values hand/arm/whole body vibration <sup>(4)</sup>	< 2.5/0.5 m/s <sup>2</sup>

<sup>\*</sup>Travel with load only permitted close to the ground.\*\*According to ISO 8313 and EN 474-3.\*\*\*According to ISO 14396, EU RL97/68/EC. (1) According to 2000/14/EG & appendixes. (2) According to ISO 6396. (4) According to ISO 8041.

#### Important Information on Shovel Size / Shovel Contents:

The details contained in this brochure relate solely to the weycor shovels referred to in the respective data sheet, with the associated technical parameters and configurations on which the respective CE approval for the device is based. The volume of the specific usable shovel depends on the material–specific bulk weights ( $t/m^3$ ) of the shovel contents, which you can take as approximations from the data sheet's TABLE OF SPECIFIC WEIGHTS IN  $t/m^3$ . Regardless of this, neither the wheel loader's permissible working weight nor its permissible tipping loads may be exceeded. If the wheel loader is equipped with shovels that are not manufactured and licenced by Atlas Weyhausen GmbH, the buyer and / or the operator is solely responsible for compliance with the relevant statutory regulations and licensing requirements – particularly those relating to road-traffic and road-traffic-licensing law.

<sup>\*</sup>The operating weight may vary with different equipment.

All technical information refers exclusively to the standard device.

## **DETAILS THAT MAKE AN IMPRESSION**

It is demanding to meet the new legal requirements for exhaust emissions. The challenge is to create also tangible benefits for our customers. We are proud to have achieved both in the development of the current wheel loader generation: more power - less consumption, plus a number of others innovations that really make a difference on tough construction sites.

#### State of the art kinematics

weycor Z-kinematics is characterised by high frictional forces and excellent lifting heights. The very good parallel guide provides the optimal prerequisites for using pallet forks. When the hoist is lowered with the shovel, the shovel returns automatically to the digging position. The boom that is tapered towards the top provides the best possible view of the attachment and working area at all times, even under difficult operating conditions.

#### Easy maintenance

Low-maintenance and quick, easy servicing is achieved by central, consolidated, easy-to-reach service points.

Articulated-pendulum joint

In weycor wheel loaders, we use robust, low-maintenance articulated-swivel joints almost exclusively in conjunction with rigid axes. With an oscillation of ±12° in the rear carriage and an articulation angle of 40°, these provide outstanding cross-country mobility, protect the ground and offer extreme manoeuvrability. With their low centre of gravity, weycor wheel loaders have a high tilt stability even under extreme conditions.

#### Inching Pedal

As the only manufacturer, our wheel loaders have a separate inching pedal as standard. This prevents the possibility of moving against the operating brake, in contrast to the combination of a brake/inch pedal. A generously proportioned inching range facilitates precise distribution of shearing and lifting forces. The result: less wear and lower fuel consumption.

#### Powerful drive unit

Comfortable cabin

In addition to the excellent circumferential visibility in the wheel loader, its clearly arranged controls and its ergonomic design.

> weycor wheel loaders are equipped with state-of-the-art engines which combine high power reserves for challenging operations with up-to-date

By allowing you to change the wheel loader's attachments in a few seconds, it turns the vehicle into an all-rounder.

Hydraulic quick-change attachment

low emission values.

#### Spring-loaded brake

The spring-loaded or negative brake in weycor wheel loaders is a closed brake system (oil bath multipledisc brake) which holds the wheel loader securely in position on a slope when the brake or inch function is activated and automatically locks all four wheels when the engine is at a standstill. The multiple-disc brake runs in the oil bath and is particularly low-maintenance and low-wearing as a result.

# INNOVATIVE ENGINE TECHNOLOGY

#### TCD 3.6 L4 - intelligent efficient:

We have been convinced of the quality of Deutz engines for over 40 years. Our cooperation with Deutz also offers numerous benefits for the AR 550: such as the electronic engine control with intelligent connection to the drive management. This ensures the best engine performance with low fuel consumption.

#### Mighty performance

85 kW at a maximum of 2,200 rpm

#### Compliance with emission standards

EU Stage 5 - DOC + DPF + SCR from 2019



#### Deutz engine technology: TCD 3.6 L4

Water-cooled 4-cylinder inline engine with cooled, external exhaust gas recirculation with turbocharging and with charge air cooling. The powerful Common Rail injection system and the electronic engine control (EMR) with intelligent link to the drive management ensure optimum engine performance at low fuel consumption. Through the use of the diesel particulate filter, the engines comply with the EU Stage V emissions standard 2019.





### **TECHNICAL DATA**

TCD 3.6 L4
water-cooled
85 kW (114 HP) at 2,200 rpm
460 Nm at 1,600 rpm
3,621 cm <sup>3</sup>
4 in line

Electrical system		
Operating voltage	12 V	
Battery	12 V / 100 Ah	
Generator	14 V / 95 A	
Starter	12 V / 3,2 kW	

#### Drive

Output-regulated hydrostatic drive with pressure cut off and closed circuit acting on all 4 wheels.

Speed with standard tires:

Operating speed range 0-6.5 km/h
Road speed range 0-20 km/h

1st and 2nd hydraulic gear can be engaged under load, forward/backward travel also. Forward/backward travel, speed ranges and off-position operational via weycor joystick. Drive operated by accelerator and separate inching pedal for best distribution of the hydraulic power for thrust and lifting forces.

#### Brake

**Standard brake:** Multi-disc brake in oil bath acting on all 4 wheels. Supplementary brake functions via inching pedal and hydrostatic drive acting on all 4 wheels.

**Parking brake:** Parking brake as springloaded brake acting on all 4 wheels. In case of standstill of engine the spring-loaded brake is automatically reactivated.

#### **Axles**

Rigid axles with planetary reduction gears in wheel hubs, connecting electrically 100%- differential lock in front and rear axle.

#### Steering

Fully hydraulic center pivot steering

Front and rear wheels follow the same track

Steering angle of  $40^{\circ}$  to each side,  $\pm 12^{\circ}$  angular movement at rear of vehicle

Operating pressure of steering hydraulics 175 bar

Emergency steering function

#### Tires (Special tires upon request)

**Standard:** 15.5-25 EM – Construction machine tires for relatively soft surface with high traction and good self-cleaning

**Special tires:** 460/70 R24 XMCL – Construction machine tires for clay, sand, gravel, fields and greenland, fortified roads 455/70 R24 SPT 9 – Construction machine tires for clay, sand, gravel, fortified roads, gardening and landscaping

#### Hydraulic system

Gear pump for loading and steering hydraulics
Priority valve favoring steering hydraulics
Lowering brake dependent of load
3rd hydraulic section serial

Loading hydraulic hydraulically pre-activated by weycor joystick, including float position

Operating pressure 230 bar, Delivery of pump 101.2 l/min

# Fuel/oil capacitiesDiesel120 LiterHydraulic oil106 LiterEngine oil8 LiterFront axle7.2 LiterRear axle7.2 LiterGear oil1.8 LiterCooling liquid21 Liter

#### Loading equipment

AdBlue

Powerful and solid Z-kinematics with high tear out force

10 Liter

Hydraulic quick change device

Activation of all functions by weycor joystick

Parallel movement while using pallet forks

Automatic shovel return to excavation position

Automatic center position

Locking device acc. to German StVZO for road travel

ifting	6.0 s
owering.	4.6 s
ipping .	1.8 s

#### **Equipment** – Series

Rear driving mirrors, foldable

Heatable rear screen

Comfortable access to cab from both sides

Activation of all functions by weycor joystick

Control lights for speed range, forward/backward travel

Lights acc. to German StVZO for road travel

Individually adjustable driver's seat with adjustable right arm rest

Water heating with heat exchange and 4-stage fan

Front windscreen ventilation, variable output

Sound absorbing ROPS cab

Windscreen wipe and wash unit in front and rear

Sun visor, coat hook, ceiling lamp, stow facility

Adjustable steering column

Heat protection glazing with largetinted screens

Control lights for engine oil pressure, overheating, hydraulic oil temperature, battery power, parking brake and air filter

Central dashboard with indicators for preheating,

engine temperature, fuel, working hour meter

weycor diagnostic system (ADS) for monitoring engine parameters with integrated electronic anti-theft device

weycor joystick with knurled wheel and slide switch

#### **Equipment** – Option

Stability damping system

Slow drive inching pedal

Final position damper for working cylinders

Trailer coupling

Main battery switch

Corrosion prevention against salt

Special paintings and oils

Warning beacon

Anti-theft-device with code stick

Heatable and air cushioned seats

Auxiliary heating

Radio

Doors with sliding windows, left and right side

LED work light

DPF

Reverse gear alarm

12 V socket 2-pin

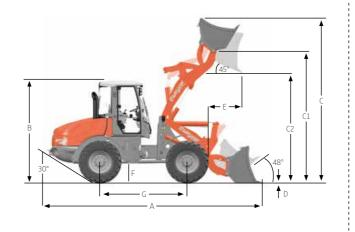
12 V socket 13-pin

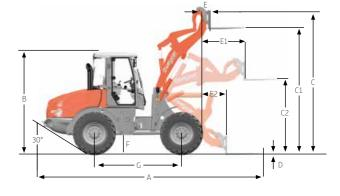
Bucket level indicator

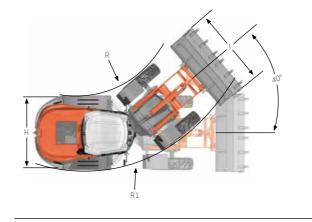
## **TECHNICAL DATA**

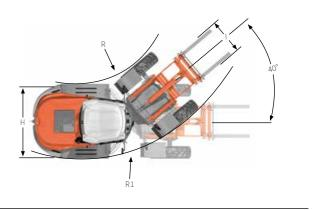
	AR 550 with standard shovel	AR 550 with pallet forks
A	6,230 mm	6,550 mm
В	2,932 mm	2,932 mm
C	4,575 mm	4,025 mm
C1	3,630 mm	3,430 mm
C2	2,815 mm	1,650 mm
D	85 mm	70 mm
E	820 mm	550 mm
E1	-	1,270 mm
=2	-	700 mm
=	540 mm	540 mm
Ĵ	2,500 mm	2,500 mm
4	2,180 mm	2,180 mm
	2,300 mm	1,400 mm
?	2,385 mm	2,385 mm
R1	4,610 mm	4,610 mm

Concrete 1.9 Sand (watery) 2.1 Ember 0.7 Agricultural Soil (dry) 1.5 Sandstone 2.4 Brown coal briquette 0.8 Grain Soil (watery) 2.0 Shale 2.2 Ferrous product 7.8 Hay Rock (fill) 2.4 Sediment 2.1 Iron ore 2.3 Potash Granite 1.8 Crushed stone 1.5 Cullet 1.9 Compost Limestone 1.6 De-icing salt 1.3 Gas coke 0.4 Flour Gravel (dry) 1.9 Clay 1.6 Timber 0.8 Clay (watery Gravel (watery) 2.1 Cement 1.7 Mineral coal 1.2 Phosphate in the control of	Landscaping, Agriculture	
Soil (watery)  2.0 Shale  2.2 Ferrous product  7.8 Hay  Rock (fill)  2.4 Sediment  2.1 Iron ore  2.3 Potash  Granite  1.8 Crushed stone  1.5 Cullet  1.9 Compost  Limestone  1.6 De-icing salt  1.3 Gas coke  0.4 Flour  Gravel (dry)  1.9 Clay  1.6 Timber  0.8 Clay (watery)  Gravel (watery)  2.1 Cement  1.7 Mineral coal  1.2 Phosphate	crop 0.7	
Rock (fill)2.4Sediment2.1Iron ore2.3PotashGranite1.8Crushed stone1.5Cullet1.9CompostLimestone1.6De-icing salt1.3Gas coke0.4FlourGravel (dry)1.9Clay1.6Timber0.8Clay (wateryGravel (watery)2.1Cement1.7Mineral coal1.2Phosphate	0.6	
Granite 1.8 Crushed stone 1.5 Cullet 1.9 Compost Limestone 1.6 De-icing salt 1.3 Gas coke 0.4 Flour Gravel (dry) 1.9 Clay 1.6 Timber 0.8 Clay (watery Gravel (watery) 2.1 Cement 1.7 Mineral coal 1.2 Phosphate	0.3	
Limestone 1.6 De-icing salt 1.3 Gas coke 0.4 Flour  Gravel (dry) 1.9 Clay 1.6 Timber 0.8 Clay (watery)  Gravel (watery) 2.1 Cement 1.7 Mineral coal 1.2 Phosphate	1.1	
Gravel (dry) 1.9 Clay 1.6 Timber 0.8 Clay (watery) Gravel (watery) 2.1 Cement 1.7 Mineral coal 1.2 Phosphate 1	1.0	
Gravel (watery) 2.1 Cement 1.7 Mineral coal 1.2 Phosphate	0.5	
	2.3	
17 (11 / 11 ) 10 D	ertiliser 2.2	
Loam 1.7 Clinker (stacked) 1.8 Paper 0.9 Turf (watery	1.1	
Plaster 2.2 Slag 1.0 Turf (dry)	0.4	
Sand (dry) 1.9 Slag concrete 2.7 Mineral ferti	iser 1.0	









With standard shovel

With pallet forks









You can find our current product range and more exciting details at: www.products.weycor.de or www.weycor.de

Under our policy of continuous improvement, we reserve the right to change specifications and design without prior notice, errors expected. The technical data refer only to the standard version, illustrations do not necessarily show the standard version of the machine. Not all products are available in all markets.

weycor is a brand of ATLAS WEYHAUSEN GMBH.

